

# **Didactic** Project

Mon



5° & 6° PRIMARY EDUCATION STAGE

# TREASURE ISLAND

0



1. JUSTIFICATION OF THE PROPOSAL	3
2. OBJETIVES	3
3. METHODOLOGY	4
4. ACTIVITIES	5



#### BEFORE THE PERFORMANCE...

SESSION 1: SYNOPSIS ACTIVITY 1: A REAL PIRATE ACTIVITY 2: THE BEGINNING ACTIVITY 3: THE SYNOPSIS	<b>7</b> 7 9 10	
SESSION 2: UNDERSTANDING THE PLAY ACTIVITY 4: TREASURE MAP ACTIVITY 5: WITH A HII HII HOO AND HII HII HEY	<b>11</b> 11 12	



AFTER THE PERFORMANCE...

SESSION 3: THE ENDING	13
ACTIVITY 5: THE END OF THE PLAY AND YOUR IMPRESSIONS	13
ACTIVITY 7: TREASURE ISLAND SONG	14
ACTIVITY 8: A REVIEW	15

recursos



#### **1. JUSTIFICATION OF THE PROPOSAL**

- Theatre as a tool for stimulating and encouraging the student to discover, learn and apply the language he has learned.
- The plays present civic content and are also focused on an educational/student environment that will allow the students to identify with the values contained therein.
- The scripts, apart from allowing the play to be performed in the theatre thus creating the recreational and aesthetic aspect, also allow communicative functions, vocabulary and grammatical structures to be developed. These can be worked on beforehand in class using a series of worksheets to facilitate understanding of the plot and contribute to language learning. This didactic material is adjusted to the level of the students according to the objectives stipulated for the relevant level by the M.E.F.P.

#### 2. OBJECTIVES:

#### General:

- Listening to and understanding messages in a variety of verbal exchanges, using the information transmitted to complete specific tasks.
- Expressing oneself and interacting orally in simple and common situations, using verbal and non-verbal procedures and adopting a respectful attitude.
- · Writing a variety of texts with different endings with the help of templates and models.
- Reading various texts in order to understand them, extracting general and specific information in accordance with a pre-established goal.
- Valuing a foreign language as a mean of communication and understanding among people with different places of origin, culture and languages.
- Contributing to the student's knowledge of linguistic, geographic and cultural features of the country where the foreign language is spoken.
- Understanding that theatre is a source of pleasure and personal enrichment, thus fostering his/her interest in it.

#### Specific:

- Fostering interest in participating in oral exchanges about routines and situations from daily life in the relevant foreign language.
- Working on language prosody: aspects of phonetics, rhythm, accentuation and intonation.
- Familiarizing the student, from the start, with the plot and different characters in order to facilitate comprehension of the performance during the play.
- Developing two communicative functions per level, providing the student with all the syntactic, grammatical, lexical and phonetic knowledge that make up the relevant functions in order for the student to be able to grasp them.
- The four basic skills that each reader needs to control in order to communicate optimally will also be worked on: listening and reading comprehension (L.C.-R.C.) and written and oral expression (W.E.-O.E).



4

#### 3. METHODOLOGY

#### **Presentation of Material:**

The didactic worksheets included with the material, available to both students and teachers, are designed to be completed over four 60 minute sessions. The idea behind this is that the worksheets should be integrated into the class routine, reinforcing or applying previously acquired knowledge or introducing new but simple content on languages for a certain level.

#### **Material Structure:**

The objective of the first and second sessions is to give the students the necessary hints in order for them to be able to watch the play without any comprehension problems on the day it is performed.

The third session will be focused on expression. After having seen it, the student will be allowed to express his opinion on the performance (comparing the play's actual ending with the ending he had previously imagined; comparing the behaviour of the actors with his own).



## **BEFORE THE PERFORMANCE**

5° & 6° PRIMAR EDUCATION	Y	OBJECTIVES	COMPETENCIES
SESSION 1	Activity 1	• Vocabulary	• W.E.
	Activity 2	<ul> <li>Familiarisation with the characters</li> </ul>	<ul><li>L.C.</li><li>O.E.</li></ul>
	Activity 3	• Familiarisation with the play	• R.C. • W.E.
SESSION 2	Activity 4	Testing your knowledge	• W.E.
	Activity 5	<ul><li>Listening to a song</li><li>Discriminating sounds</li></ul>	• L.C. • O.E.
SESSION 3	Activity 6	<ul><li>Testing your knowledge.</li><li>Making hypothesis.</li></ul>	• W.E.
	Activity 7	<ul><li>Listening to a song</li><li>Discriminating sounds</li></ul>	• L.C. • O.E.
	Activity 8	Making a review	• W.E.





#### **APPROACH CHOSEN:**

Although our main objectives are to foster interest in theatre and to help the student to grasp two new communicative functions, our approach is intended to be fun, visual and aimed at communication. In fact, on these worksheets, we can find many activities presented as games and which also provide moments of fun in class. Finally, all sessions require the student to express him/herself, with activities focusing on situations from daily life or even acting. As such, the goal is to offer activities as an alternative to the class's routine and to make learning a second language more attractive. All of this work is presented as project of the utmost interest: seeing a play in a foreign language.

#### **ADVICE AND RECOMMENDATIONS:**

Before starting on the worksheets and the activities proposed therein, the students must have the play in order to go on to read it. Similarly, given that there are many activities requiring useful and modern resources, there must also be a CD player in the classroom for listening to the scenes and songs. All this material (play, CD, worksheets) is available on the following website: www.recursosweb.com

In the student section, the sessions are spread out over several worksheets. As such, it is advisable to make as many copies as there are students as soon as possible. As soon as the students have the worksheets, they will be able to complete them, following the instructions given for each exercise and with help from additional materials such as dictionaries and reference manuals in class.

In the teacher's section, you will find all the activities designed for the students as well as the answer key with all the correct answers for all the questions.

Each activity on the didactic worksheets is designed to train the four basic skills in foreign language acquisition: Listening Comprehension, Reading Comprehension, Written Expression and Oral Expression.

Through these skills, a range of vocabulary, grammatical structures and phonetic aspects are worked on in order to develop a series of communicative functions that we consider key for understanding the play as well for applying them to real situations.

In addition to the presence of the different basic skills, the sessions follow a sequential order. As such, it is important to complete each and every one of the sessions, from the introduction of the plot to the storyline and characters, culminating in the resolution of the play. Therefore, completing the didactic worksheets before going to see the play is necessary to reinforce the overall comprehension of the play and, at the same time, we create excitement and expectations that could very well be completely found upon leaving the theatre.



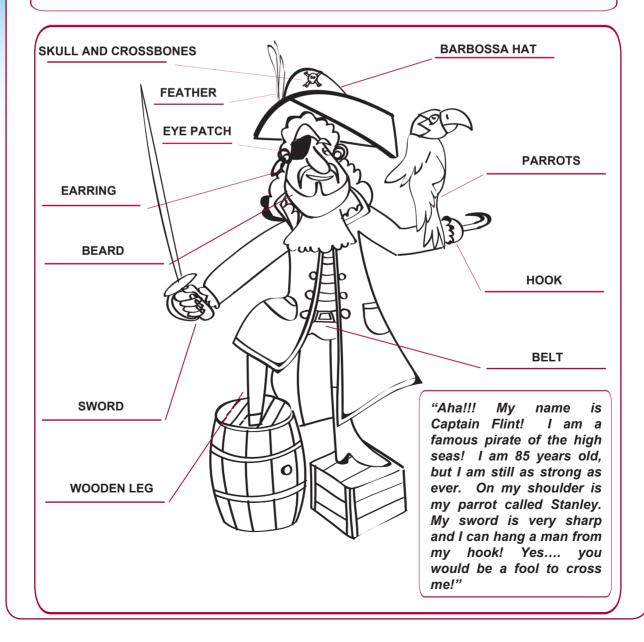
# **SESSION 1: SYNOPSIS AND CHARACTERS**

# 0

#### Activity 1: A Real Pirate

Here is a picture of Captain Flint the pirate. You have a list of words and their definitions related to the vocabulary of pirates on the next page. Try to match each of the words below to their correct definition and translation. Then, try to label all of the garments he is wearing.

Treasure Island is a play about pirates and sailors who go to find treasure. This book is going to help you learn some of the words in English about the sea, boats, pirates and treasure islands. Have you ever read any stories about pirates or have you seen any films? Tell your partner about one of these stories and then share it with the class.



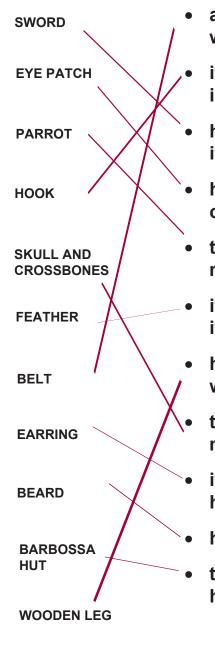
#### **Escape Room**



## **SESSION 1: SYNOPSIS AND CHARACTERS**

#### Activity 1: A Real Pirate

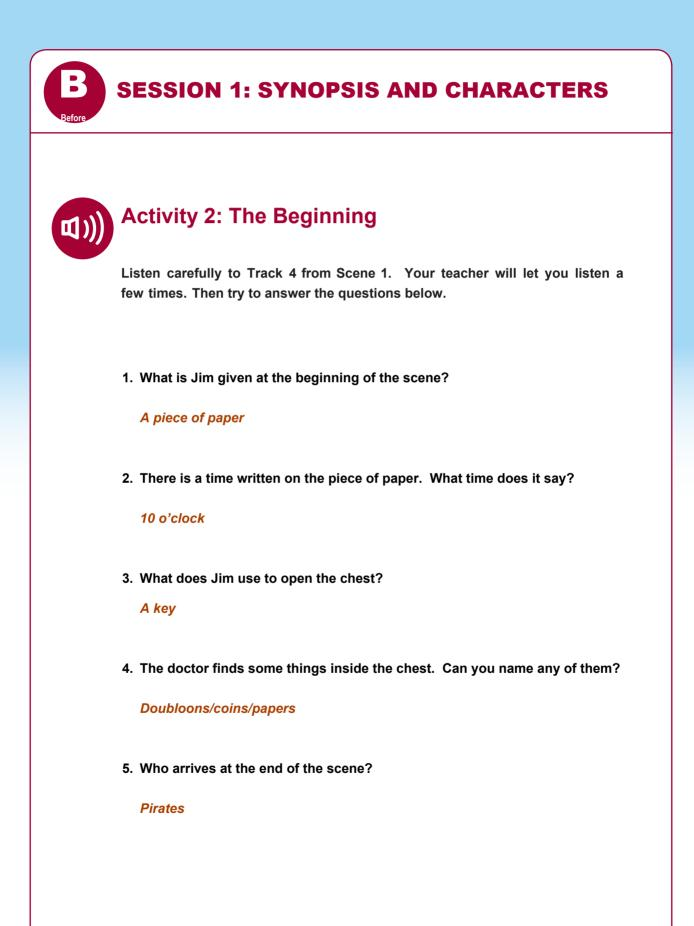
Below you have a list of words and their definitions related to the vocabulary of pirates. Try to match each of the words below to their correct definition and translation.



- a black piece of leather clothing he wears around his waist.
  - it is sharp metal and he wears this instead of a hand.
- he holds this in his hand and he uses it to fight with.
- he is blind in one eye and he puts this on the cover it up.
- this animal sits on his shoulder and mimics things he says.
- it comes from the parrot and he wears it in his hat.
- he only has one leg so he has a wooden one to help him walk.
- these are bones from a skeleton and mark where the treasure is on a map.
- it is made of gold and goes through his ear.
- his hair on his face.
- this is often black and he puts this on his head.

#### **Escape Room**





#### Escape Room



## **SESSION 1: SYNOPSIS AND CHARACTERS**

# 6

#### Activity 3: The Synopsis

Read the paragraph below and try to insert the missing words from the list at the bottom.

The Hispaniola was a famous sailing <u>ship</u>. The captain of the boat was called Captain Smollet and he was a skilled <u>sailor</u>. Billy Bones was an old <u>pirate</u>. He liked to <u>drink</u> rum and he lodged at the Inn where Jim Hawkins was working. Jim was a nice and <u>kind</u> boy. As Billy <u>died</u> he gave Jim a piece of paper, which leads him to go and find the treasure.

The characters travel on the Hispaniola to find the treasure <u>island</u>. Onboard there was the Captain Smollet, the Doctor Livesey, Long John Silver the cook and Jim the cabin boy along with the other sailors.

Once they <u>arrive</u> on the island, Silver tries to hatch a plan to steal the treasure. He almost succeeds. There is a lot of fighting, but in the end Jim travels <u>home</u> with the treasure.

Now look again at the passage above. Some words are underlined. Try to find the synonyms for the underlined words from the words in the box below.

- ARRIVE
- HOME
- SAILOR
- KIND
- ISLAND

- SHIP
- DRINK
- PIRATE
- DIED

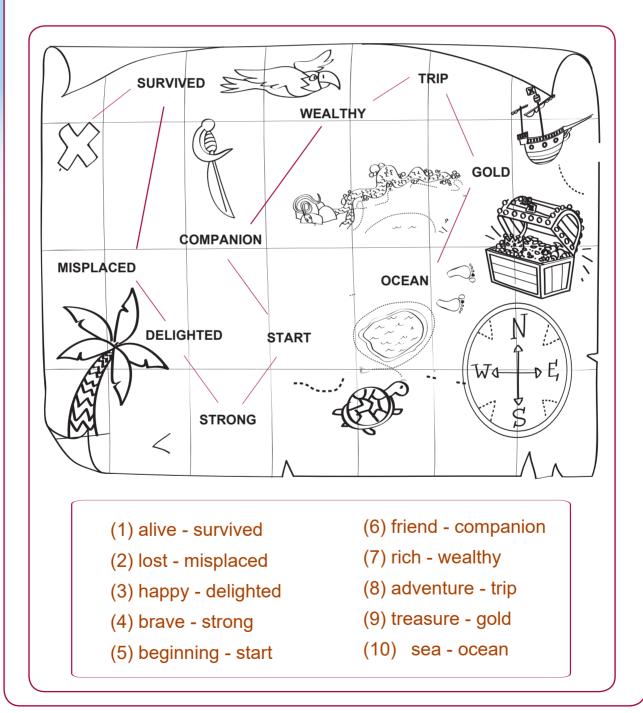


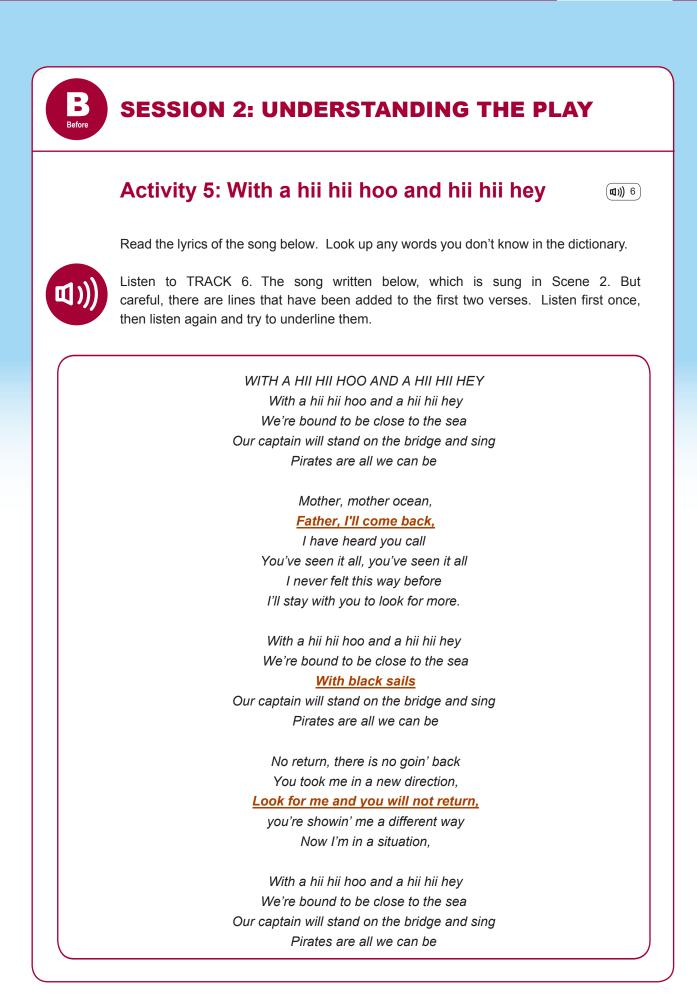
# **SESSION 2: UNDERSTANDING THE PLAY**

Befor

#### Activity 4: Treasure Map

**Take a look!** Below is a map with lots of words from the play which have been muddled up. The words are synonyms. Can you draw lines on the map to match the pairs back together? The first one has been done for you.





recursos



Activity 6: The end of	of the play and your impression
Now you have seen <b>Treasure Isl</b>	and. Was it how you imagined it to be?
Discuss in groups and then feedb	ack to the class.
The box below has some words	to help you get started
What did you predict the endin	g to be?
it was	<ul> <li>inventive/predictable</li> <li>exciting/boring</li> <li>enjoyable</li> <li>fun</li> <li>interesting</li> <li>romantic</li> </ul>
	s (-)
Did you correctly predict the er	nding of the play?
<ul><li>Yes I predicted the end</li><li>No I did not predict the</li></ul>	-



#### **SESSION 3: THE ENDING!** Activity 7: Treasure Island Song (**¤))** 12) ①) Listen to TRACK 12, one song in the play. Complete the missing lines in the song with the words below, and then perform it to your classmates. Enjoy singing! **TREASURE ISLAND SONG** I don't wish I could turn back time I can move the oceans higher than high Don't look back, hold on to your spirit Keep moving every minute Treasure Island On a quest for gold we'll sail the seven seas I can't believe we're on our way We're going there today I'm ready, why are you standing still? Are you coming with me? – I know you will We can search the world together Come on, baby, now or never Treasure Island On a quest for gold we'll sail the seven seas I can't believe we're on our way We're going there today BELIEVE I don't wish I could turn back time MOVING I can move the oceans higher than high THERE Don't look back, hold on to your spirit MINUTE Keep moving every minute GOLD • WAY Treasure Island TIME On a quest for gold we'll sail the seven seas OCEANS I can't believe we're on our way COMING We're going there today



Activity 8: A Review			
Now that you have seen the play, who was your favourite character? Why?			
My favourite character was because he/she was			
original			
entertaining			
interesting			
energetic			
<ul><li>sensitive</li><li>creative</li></ul>			
realistic			
My favourite part was when he/she			
Do you like the idea of playing your favourite character?			
Yes/No, because			

HAZ TEATRING 2019-2020

#### **CENICIENTA SOLO QUIERE BAILAR**

Educación Infantil, Primer y Segundo Curso de Primaria

**PUSS IN BOOTS** (In English) Educación Infantil, Primer y Segundo Curso de Primaria

EL ÚLTIMO BAOBAB Tercer a Sexto Curso de Primaria, Primer y Segundo Curso de E.S.O.

**EL DIARIO DE ANNA FRANK** Quinto y Sexto de Primaria, E.S.O.

**TREASURE ISLAND** (In English) Tercer a Sexto Curso de Primaria, Primer y Segundo Curso de E.S.O.

**ESCAPE ROOM** (In English) Tercer a Sexto Curso de Primaria, Primer y Segundo Curso de E.S.O.

SHAKESPEARE RETURNS (In English) E.S.O., Bachillerato y Ciclos Formativos de Grado Medio

DON JUAN TENORIO E.S.O., Bachillerato y Ciclos Formativos de Grado Medio

LA CASA DE BERNARDA ALBA E.S.O., Bachillerato y Ciclos Formativos de Grado Medio

LE COEUR DE L'AVIATEUR (En Français) Tercero y Cuarto de E.S.O. y Bachillerato y Ciclos Formativos de Grado Medio

**LE PETIT PRINCE** (En Français) Tercer a Sexto de Primaria y Primer y Segundo Curso de E.S.O.

